
CUTTING EDOGE

STARTER



with vocabulary book



STUDENTS' BOOK

sarah cunningham chris redston

with peter moor

Module Grammar **Vocabulary Reading and Listening** Module 1 Vocabulary: jobs and 1) I/my and you/your: (my name's .../ Reading: personal Nice to meet you I'm .../What's your name?) *a/an*: numbers 0–20: information – names the alphabet; *How do* page 6 2) he/she and his/her: (What's his job? Listen and read: you spell ...? Do you remember? What's her name? Her name's ... Real names page 13 He's a ...) Vocabulary booster: Pronunciation: sentence stress and word stress Vocabulary: countries Module 2 1) be with I and you (affirmative, **Listening:** listening for questions and negative) and nationalities: personal information Around the world numbers: 21-100 page 14 2) be with he, she and it (affirmative, WB Listen and read: Do you remember? questions and negative) Vocabulary booster: Where in the world ...? page 21 Pronunciation: word stress, contracted nationalities verb forms and sentence stress Module 3 1) be – plural forms; our and their Reading: an email and a Vocabulary: places; food In a different country and drink; common postcard 2) plural nouns page 22 adjectives WB Listen and read: 3) this/that/these/those Do you remember? Wocabulary booster: Eating and drinking around page 29 Pronunciation: plural nouns and food and drink the world contracted verb forms Module 4 1) there is/there are (affirmative, Vocabulary: places in a Listening: descriptions of town; prepositions of Around town questions and negative) a place page 30 place; common adjectives 2) a, some and any Reading: My home town Do you remember? *Pronunciation:* δ and θ ; sentence **Vocabulary booster:** page 37 Listen and read: The places in a town/city World Showcase Consolidation Modules 1-4 (pages 38-39) Module 5 1) Present Simple with I and you Vocabulary: family Reading: three people Home, work and family (affirmative, questions and negative) members; personal possessions Listening: complete a form page 40 2) possessive 's Do you remember? Vocabulary booster: Listen and read: Facts Pronunciation: possessive 's and page 47 rooms in the house and figures sentence stress Module 6 Vocabulary: likes and Listening: lifestyle facts 1) Present Simple with he, she dislikes; free time We both like ... and it (affirmative, questions and Reading: likes and dislikes page 48 activities negative) Do you remember? **Vocabulary booster:** 2) Object pronouns Listen and read: page 55 sports Famous couples Pronunciation: Present Simple

Exercises to be found in the Workbook

verb forms

Speaking task Writing **Real Life** Improve your writing: **Real life:** greetings – saying **Preparation for task:** listen to questions requesting personal information hello and goodbye; classroom full stops (.) and question language marks (?) Task: complete forms with students' Punctuation: capital full names letters (1) Writing: fill in a form Real life: phone numbers, filling Preparation for task: listen to someone talk about her friends and complete the in a form Improve your writing: write information Pronunciation: sentence stress in about yourself questions Task: talk about your friends and ask Punctuation: capital questions about your partner's friends letters (2) Preparation for task: look at a café Improve your writing: Real life: ordering and paying menu and write a conversation for food and drink in a café; a postcard prices Task: act the conversation for the class **Preparation for tasks:** 1) make sentences Writing: write a paragraph about Real life: In the street to describe a picture; 2) write ten questions where you live Pronunciation: sentence stress about where another student lives Improve your writing: Tasks: 1) find eight differences between capital letters (revision) two pictures; 2) interview a student about where he/she lives Preparation for task: write about Writing: write about yourself Real life: buying things members of your family in shops Improve your writing: write Task: talk about your family with another about your family student Writing: prepositions; articles Preparation for tasks: ask questions **Real life:** telling the time (1) WB Improve your writing: about other students' likes and using pronouns dislikes Tasks: talk about the likes and dislikes of the class

Module **Grammar Vocabulary Reading and Listening Present Simple with adverbs** Module 7 Vocabulary: daily **Reading:** unusual routines Your time of frequency routines; time expressions; **Listening:** *In my country ...* page 56 days of the week Pronunciation: word stress - days of Listen and read: Life in Do vou remember? the week **Vocabulary booster:** Britain today page 63 verbs and nouns Vocabulary: parts of the Reading and listening: **Module 8** 1) Can and can't for ability People are amazing body; quantities You're amazing 2) Wh- Questions page 64 Wocabulary booster: Listen and read: Pronunciation: can and can't; Do you remember? parts of the body Living in the Antarctic word stress – quantities page 71 Consolidation Modules 5-8 (pages 72-73) Vocabulary: common Module 9 Past Simple of be (affirmative, Reading and listening: Now and then questions and negative) adjectives facts about 1900 page 74 Reading: born in 1900 Pronunciation: was/wasn't and **Vocabulary booster:** Do you remember? were/weren't adjectives for describing Listen and read: page 81 people When they were young Module 10 Past Simple of regular verbs and Vocabulary: life events; **Reading:** *The Writer and the* Creative people some common irregular ones dates Wizard (affirmative sentences) page 82 Reading and listening: Vocabulary booster: Do you remember? King Arthur Pronunciation: regular and irregular more common irregular page 89 past verb forms; word stress - months verbs WB Listen and read: the Kennedys Module 11 Vocabulary: holiday **Reading:** *The family who* 1) Past Simple negative sailed round the world expressions; irregular Going away 2) Past Simple questions (yes/no page 90 verbs questions and Wh- questions) Listening: holiday in the USA Do you remember? Wocabulary booster: Listen and read: 3) and and but page 97 the weather Holiday destinations Module 12 1) want to Vocabulary: things you Reading: websites buy; colours and sizes Spending money Listen and read: 2) going to future page 98 AIBO the electronic pet **TB** Vocabulary booster: Pronunciation: sentence stress; weak Do you remember? form of to clothes page 105

Consolidation Modules 9-12 (pages 106-107)


Communication activities (pages 108-112)

Speaking task	Writing	Real Life
Preparation for tasks: 1) decide on your daily routine; 2) write questions to interview your teacher Tasks: 1) ask another student about his/her routine; 2) interview your teacher	Writing: write about your daily routine and free time WE Improve your writing: personal descriptions WE Spelling: double letters	Real life: telling the time (2); talking about TV programmes
Preparation for task: listen to two people discussing what they can and can't do Task: compare things you and your partner can and can't do	Writing: the first seven years WB Improve your writing: describe yourself WB Spelling: 'silent' letters	Real life: big numbers
Preparation for task: write answers to ask another student about his/her childhood Task: interview your partner about his/her childhood	Improve your writing: write about the past WE Writing: contractions	Real life: years and ages
Preparation for task: produce a time line for your life Task: talk about your life events	Writing: creative people Improve your writing: a personal history	Real life: months and dates
Preparation for task: write questions about the past to ask other students Task: play a board game using Past Simple questions	Writing: make sentences with and and but WE Improve your writing: write an email	Real life: buying a train ticket
Preparation for task: write questions to ask other students about next weekend Task: ask and answer questions about next weekend and report back to the class	Writing: write sentences about things you want/don't want to do Improve your writing: punctuation and capital letters	Real life: best wishes for the future
Language summary (pages 113–118)	Tapescripts (pages 119–127	7)

module 3

In a different country

- ► **Grammar**: *be*: plural; plural nouns; *this/that/these/those*
- Vocabulary: places; food and drink; common adjectives







Focus 1

Vocabulary: places; plural nouns

1 Look at the pictures. Which countries are they?

Example: a - the USA, I think.

7 Find these things in the pictures.

a man a bus a house a woman a taxi a child a shop a car

Vocabulary book page 12.

3 Answer the questions. You have two minutes!

- 1 How many taxis are there in picture b? Ewo
- 2 How many shops are there in picture e?
- 3 How many buses are there in picture d?
- 4 How many houses are there in picture a?
- 5 How many people are there in picture c?

Grammar

Singular nouns	Plural noun	
a taxi + s	two taxi s	

a car + s twenty cars


Look!

a bus + es four buses a city $\rightarrow ies$ two cities

Irregular nouns

a man two men
a woman three women
a child five children
a person fifty people

► Language summary 3B, page 114.





Pronunciation

- 1 [3.1] Listen and practise the singular and plural nouns.
- Write the plurals.
- a) shop-shops
- f) businessman
- b) country
- g) house
- c) actress
- h) company
- d) businesswoman
- i) address
- e) teacher

be: plural

- Find three false sentences.
- a) The Pyramids are in Turkey. false
- b) New York taxis are yellow.
- c) The Eiffel Tower is in Rome.
- d) London buses are red.
- e) The Hilton is an expensive hotel.
- f) New York and London are capital cities.

Grammar

be: plural form

The Pyramids are in Egypt.

London buses are red.

Washington and London are capital cities.

- ► Language summary 3A, page 114.
- a) Make true sentences from boxes a, b and c.

Paris and Madrid are capital cities.

- Paris and Madrid Warsaw Egypt and Oman São Paulo and Rio de Janeiro **Ferraris** Scotland Sydney and Melbourne
- in Australia expensive cars capital cities (b) Brazilian cities is a cold country are hot countries in Poland
- **b)** [3.2] Listen and check.
- Write two true sentences and two false sentences. Say them to your partner.

True. Tokyo and Beijing are capital cities.

England's a hot country.

False!

Focus 2

Reading and vocabulary

- 1 Look at the pictures and read about the people.
- a) Where are they from?
- b) Where are they now?
- c) Who is on holiday?– at a language school?

Check the words in the box and read the email and the postcard. Complete the table. Vocabulary book page 13.



	Helen, Stewart and Amy	Renata and Claudia
rooms	\odot	
food		
weather		
other people		

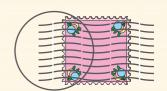
Are Helen, Stewart and Amy happy in Alicante? Are Renata and Claudia happy in Oxford?




Helen, Stewart and Amy are from Scotland. They are on holiday in Spain.

Hi!
We're here in Spain, in
Alicante! The weather is
fantastic and we're really happy
with our hotel. Our rooms are
nice, and the food is very good.
Only one problem - the other
Scottish people in the hotel are
awful!

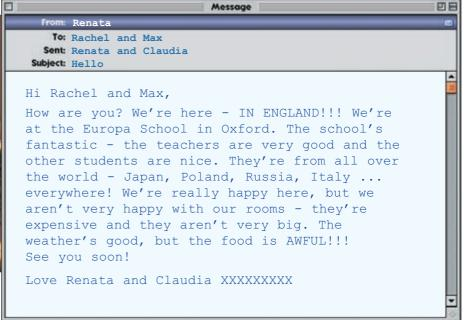
See you soon, Love Helen, Stewart and Amy XXXXX



David and Kathleen Spencer,
14, Burlington Avenue,
Edinburgh,
Scotland
UK



Renata and Claudia are from Brazil. They are language students at the Europa School in Oxford.



be with we and they

- Read Renata and Claudia's email again. Circle the correct verb form to make true sentences.
- a) Our school(is)/isn't very good.
- b) The food is/isn't very nice.
- c) The other students *are/aren't* very nice.
- d) Our rooms are/aren't very biq.
- e) We are/aren't very happy here.
- f) We are/aren't very happy with our rooms.

Grammar

be with we and they

We

We're very happy here. (= we are)

We aren't very happy here. (= are not)

They're expensive. (= they are) They •

They aren't very big.

► Language summary 3A, page 114.

Pronunciation

- 1 \square [3.3] Listen and tick (\checkmark) the sentences you hear.
- 1a) We're from Brazil. b) They're from Brazil.
- 2a) They aren't students. b) We aren't students.
- 3a) They're married. b) They aren't married.
- 4a) We're on holiday. b) We aren't on holiday.
- 2 Listen again and repeat.
- **a)** Look at the pictures and read the sentences. Complete the sentences with is/isn't or are/aren't.
- **b)** [3.4] Listen and check your answers.
- a) Write three sentences about a group of people on pages 24 and 25. Don't write their names.

They're from Scotland. They're in Spain. They're on holiday.


b) Work in pairs. Read your sentences to your partner. Your partner says who they are.

People in London

"We .'re..... from Beirut in Lebanon, and

we in London on holiday. We staying with friends from Lebanon, and wevery happy here. London beautiful, but the weather

very good!"



"I'm from Milan, and Emre from Ankara in Turkey. We on holiday, we students at London University. London Bruno and Emre fantastic for students.

"We from St Petersburg in Russia.

We doctors, and we in

The conference very good, but we very happy with our hotel.

Itvery expensive and the rooms very

small."



but it very expensive!"

Focus 3

Vocabulary: food and drink

1 Match these words with the pictures in the quiz.

bread meat rice
coffee pasta fish fruit
milk water eggs
vegetables cheese

Vocabulary book page 14.

bread - picture d

Put the words into these groups.


food	drink
bread	

- 3 [3.5] Listen and check. Practise saying the words.
- **4** a) Complete the quiz.
- **b)** Compare answers with other students.

I like coffee, cheese, and ...

My favourite drink is water!

I don't like fruit.





a) Complete the sentences with *this, that, these* or *those*.



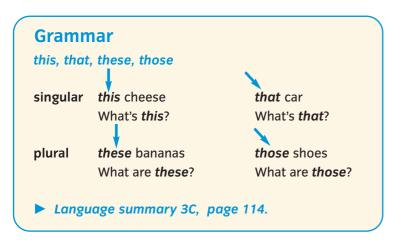






b) [3.7] Listen and check.

5 [3.6] Listen and circle the correct word in conversations a–d. Practise the conversations.



module 3 In a different country



Real life

In a café; prices

- **a)** [3.8] Number the prices in the order you hear them.
- **b)** Practise saying the prices.
- **a)** Find these in the pictures.

a sandwich chips a bottle of coke a burger a salad a pizza

Vocabulary book page 15.

- **a)** Look at the pictures above. Write these phrases in conversations a, b or c.

How much is that? No, thanks.
Thank you. Three coffees, please.
A burger and chips, please.

b) [3.10] Listen and check. Practise the conversations with a partner.



4 Practise conversations a, b and c again with these words.

a pizza and a burger
two cheese sandwiches
an egg sandwich and a salad

b
two cokes
a coffee with milk
a bottle of water

c
3.20 8.60 6.95

Example:





Listening

food	drinks	
cheese sandwich	coke	
egg sandwich	coffee	
pizza	bottle of water	
burger		
chips		
salad		

Speaking task

- 1 Look at the menu on page 112. Work in groups and write a conversation in a café.
- **2** Learn your conversation and act it for the class.

Do you remember?

- ► Language summary, page 114
- ➤ Vocabulary book, pages 12–16
- 1 Choose the correct answer.
- a) That/This 's my new car over there.
- b) Is this/these my Vocabulary Book?
- c) *That/Those* people are teachers from Italy.
- d) This/These city is very beautiful.
- e) Are that/those your children?
- f) This/These is my address in the USA.
- 2 Write the plurals.
- What are these adjectives? You have two minutes!
- c) I I W T A c
- c) **LUWFA** a..... h) **IGB** b.....
- 4 Write the words in the correct place.

1	a man	a bus	a house	a woman	a taxi	
	a hotel	a child	a shop	a car		

